

1. SITE PLAN 1:200

date revision issue

30/10 for client review -

This drawing shall not be copied or used without authorization and is protected by copyright.

all work shall comply with the provisions of the building code of australia, any applicable government act, australian standards, and any bylaws or requirement of the local authority. use figured dimensions only, do not scale, if in doubt ask.

report any discrepencies immediately for clarification and rectification, verify dimensions on site prior to any ordering or shop fabrication. this drawing shall not be copied or used without authorisation and is protected by copyright.

sheet inc	lex	
Layout ID	Layout Name	
A.01.1	SITE PLAN	
A.01.2	FLOOR PLAN	
A.01.3	FLOOR PLAN	
A.01.4	REFLECTED CEILING PLAN	
A.01.5	ELEVATION & SECTION	
		_



AUSJU
DESIGN & BUILD
PO BOX 256 MARQUBRA NSW 2035
T: +61 450 971 010
W: www.ausju.com.au

BULDING DESIGNESS
AUSTRALIAN BUILDING
SUBDICTOR OF AUSTRALIA

AUSTRALIAN BUILDING
SUBRIPASSITY ASSOCIATION

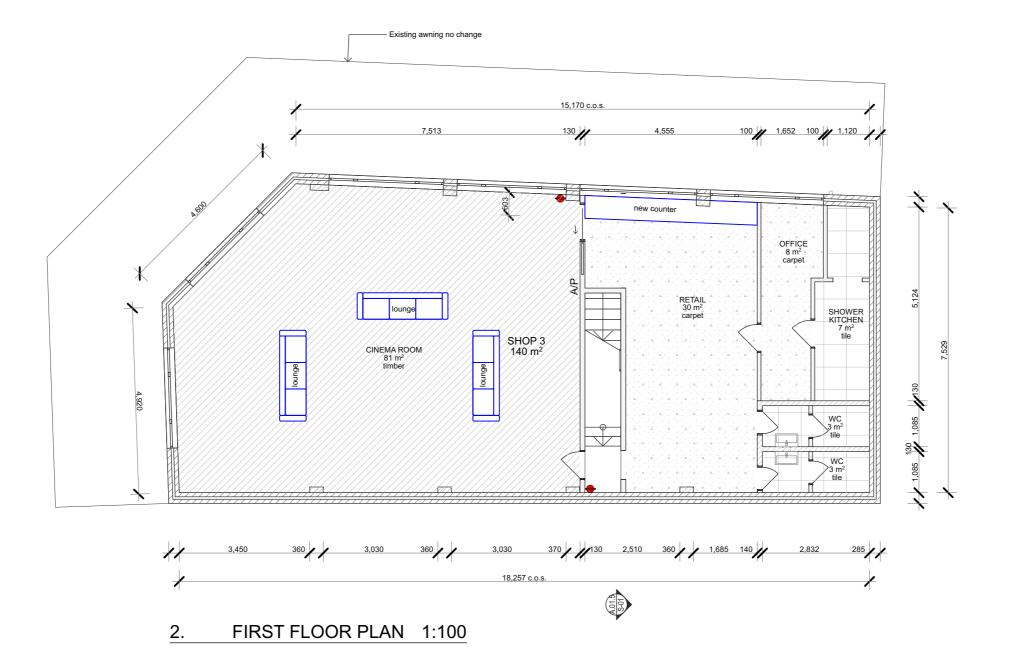
datum A.H.D.		
survey		
scale		
drawn C CAI		
approved	date	

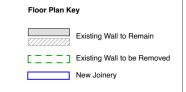
U3 222 Queen Street St Marys NSW 2760

Proposed Tenancy Refurbishment drawing title
SITE PLAN

drawing no. page no. Issue - 1/5 - -







date	revision	issue
30/10	for client review	-

This drawing shall not be copied or used without authorization and is protected by copyright.

all work shall comply with the provisions of the building code of australia, any applicable government act, australian standards, and any bylaws or requirements of the local authority. use figured dimensions only, do not scale, if in doubt ask.

report any discrepencies immediately for clarification and rectification, verify dimensions on site prior to any ordering or shop fabrication. this drawing shall not be copied or used without authorisation and is protected by copyright.

	sheet index								
	Layout ID	Layout Name							
	A.01.1	SITE PLAN							
ents	A.01.2	FLOOR PLAN							
1115	A.01.3	FLOOR PLAN							
	A.01.4	REFLECTED CEILING PLAN							
	A.01.5	ELEVATION & SECTION							
by									

|--|

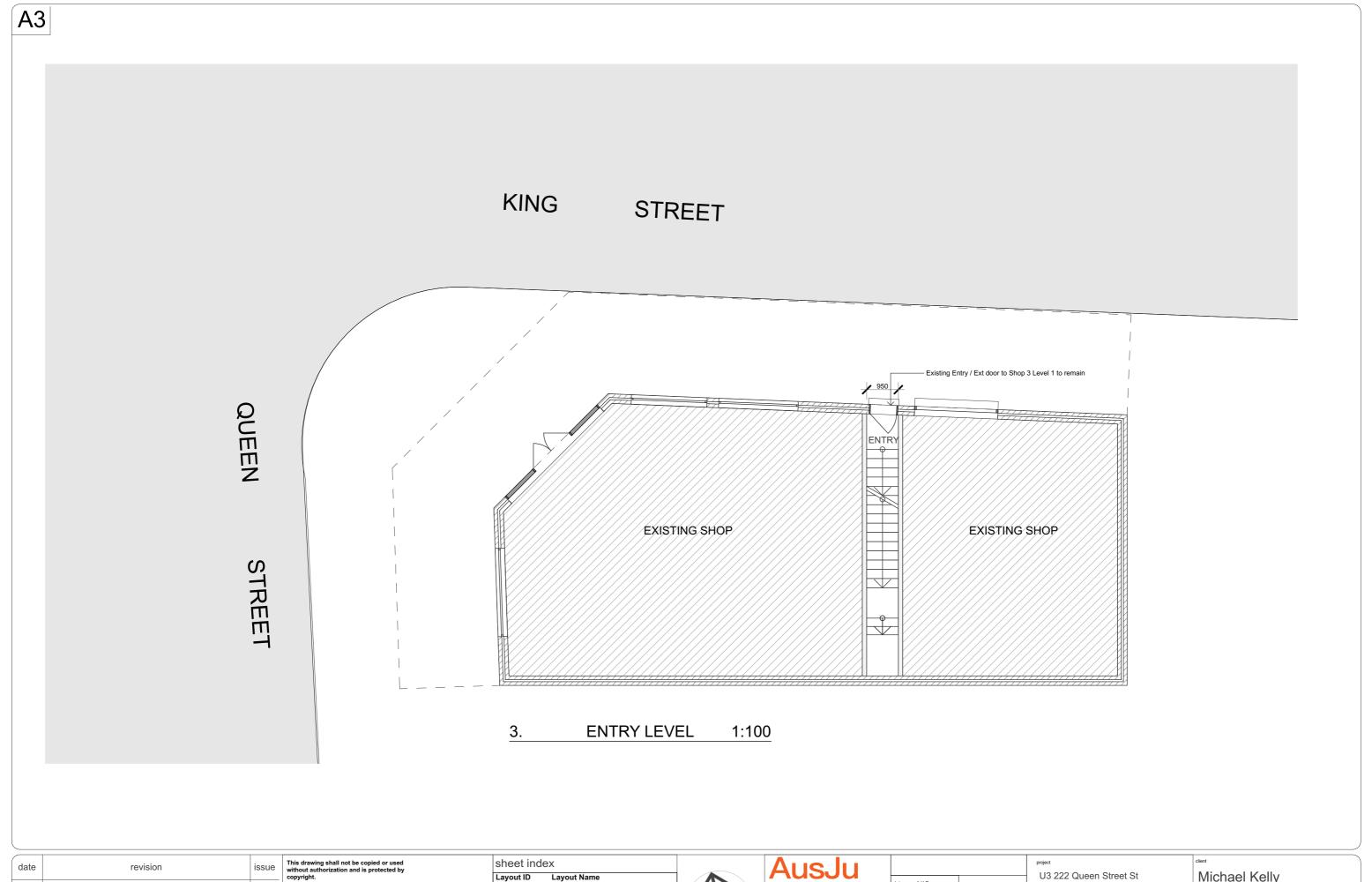
Aus	s.Jı	I			
DESIGN 8		_	-	datum	A.H.D.
PO BOX 256 MARO T: +61 450 971 01		2035		survey	
W: www.ausju.com.a	-			scale	
	bdaa	ABSA	.) [drawn	C CA
	BUILDING DESIGNERS ASSOCIATION OF AUSTRALIA	Australian Building Sustainability Association	[approved	

datum A.H.D.		
survey		
scale		
drawn C CAI		
approved	date	

U3 222 Queen Street St Marys NSW 2760 Proposed Tenancy Refurbishment drawing title

FLOOR PLAN

drawing no. page no. A.01.2 2/5



da	e revision	issue	This drawing shall not be copied or used without authorization and is protected by	sheet inc	lex			AusJu			project	client	
			copyright.	Layout ID	Layout Name						U3 222 Queen Street St	Michael Kelly	
30/	0 for client review	-		A.01.1	SITE PLAN			DESIGN & BUILD	datum A.H.D.		Marys NSW 2760	,	
			all work shall comply with the provisions of the building code of australia, any applicable government act, australian standards, and any bylaws or requirements	A.01.2	FLOOR PLAN			PO BOX 256 MAROUBRA NSW 2035	survey		Proposed Tenancy	drawing title	
			of the local authority.	A.01.3	FLOOR PLAN			T: +61 450 971 010 W: www.ausju.com.au	scale		Refurbishment	FLOOR PLAN	
			use figured dimensions only, do not scale, if in doubt ask.	A.01.4	REFLECTED CEILING PLAN		1	,			Returbishinent		
			report any discrepencies immediately for clarification and rectification. verify dimensions on site prior to any ordering or shop fabrication.	A.01.5	ELEVATION & SECTION			BULINN DESIGNATION ABSOLUTION AUTOMATION AUT	drawn C CAI			drawing no. pag	ge no. issue
D .			this drawing shall not be copied or used without authorisation and is protected by copyright.			_		BULDING DESIGNEES ACCUTATION IN Building Association of Australia. Sustainability Association	approved	date 30/10/21		A.01.3 3/5	 -





REFLECTED CEILING PLAN 1:100



Services Legend



ILLUMINATED EXIT SIGN (Existing)



SMOKE DETECTOR HARDWIRED



EXISTING ACCESS PANEL

4/5



Portable fire extinguisher

date	revision	issue
30/10	for client review	-

This drawing shall not be copied or used without authorization and is protected by copyright.

all work shall comply with the provisions of the building code of australia, any applicable government act, australian standards, and any bylaws or requirement of the local authority. use figured dimensions only, do not scale, if in doubt ask.

report any discrepencies immediately for clarification and rectification, verify dimensions on site prior to any ordering or shop fabrication. this drawing shall not be copied or used without authorisation and is protected by copyright.

	sheet index								
	Layout ID	Layout Name							
	A.01.1	SITE PLAN							
nts	A.01.2	FLOOR PLAN							
IIIS	A.01.3	FLOOR PLAN							
	A.01.4	REFLECTED CEILING PLAN							
	A.01.5	ELEVATION & SECTION							
by									



DESIGN & BUILD P0 B0X 256 MAROUBRA NSW 2035 T: +61 450 971 010 W: www.ausju.com.au DUDNO BESINES ABSA ALEXAND BUILDING SECOND IT ACTIONAL SECOND IT ACTIO

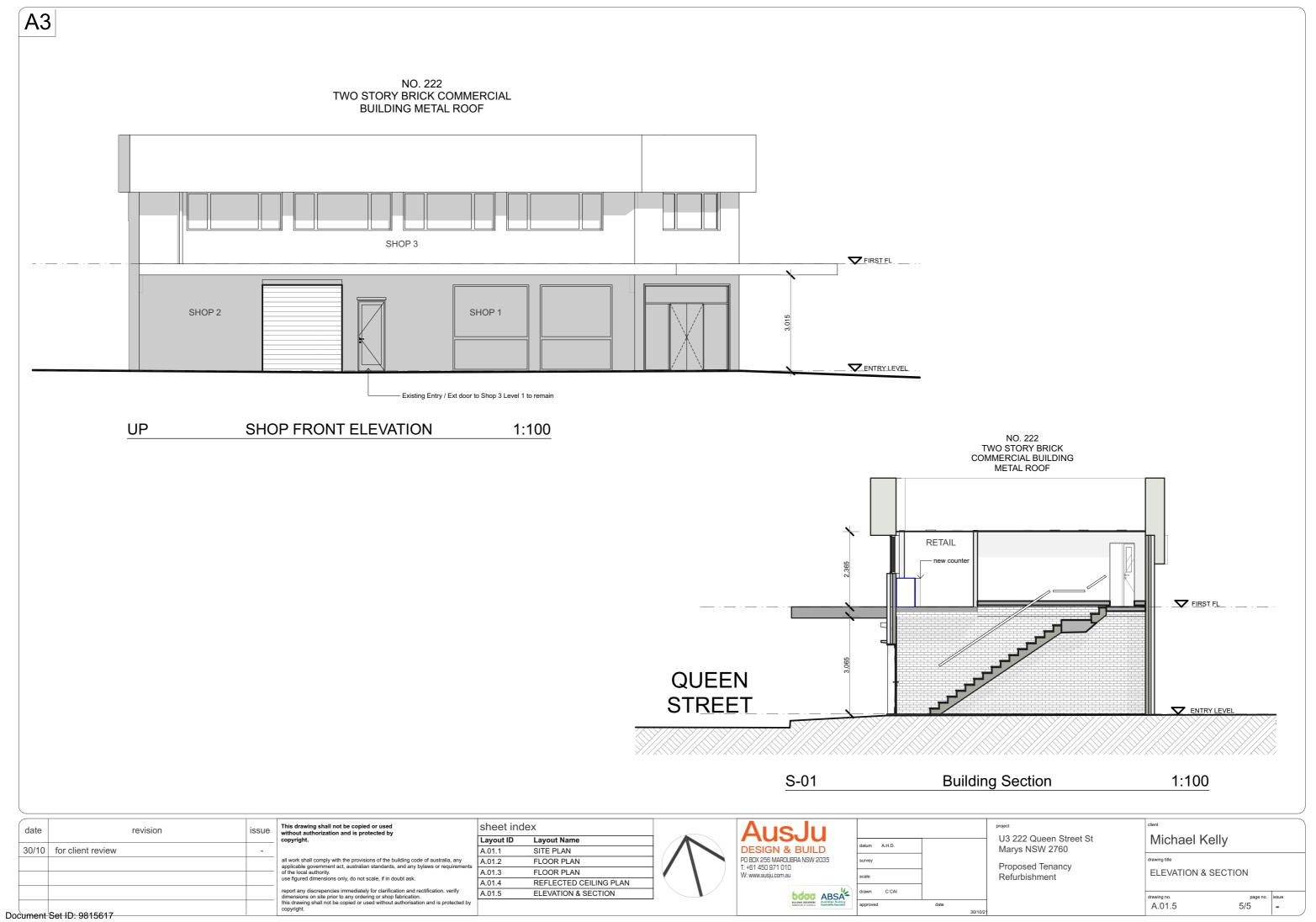
	project
datum A.H.D.	U3 : Mar
survey	Pro
scale	Ref
drawn C CAI	

222 Queen Street St rys NSW 2760

posed Tenancy furbishment

Michael Kelly
drawing title REFLECTED CEILING PLAN

drawing no. A.01.4



Version: 1, Version Date: 22/11/2021